



Parents' Meeting Introduction to Read Write Inc.

Reading changes everything

Teach a child to read and keep that child reading and we will change everything.

And I mean everything.

Jeanette Winterson



Read Write Inc. Phonics and Fresh Start

Children learning to read in YR– Y2

Older children who need to 'catch up'

Fresh Start – Year 5 and Year 6

Taught in groups based on their stage of reading



Read Write Inc. Phonics daily lessons







Rend wirliams	2004/20fts to	Dog Children	2000/00/80 mm	2009 TH/2000	2019 177 (B) 200	299107/797m Phonics
Get \	∯ Get W Purple	∑ Get V	Get W Orange	Get W Yellow Yellow Yellow Yellow The state of the sta	Get W	Get Writing! Grey Book
43	₹3	<	₹3	<3	₹3	C STILL
ightharpoonup	E citing as decition (as left 2 Purple (inspiration > 1) (inspiration > 1) (inspiration funds	Section a clinical to the last last last last last last last last	Today and the comptent of the	E oding autholiae der Seile Teiler Burginsele T-CB mit Tan derfan beste	Service Service Servic	**
43	<3	<	<3	<3	₹3	\$ # # # # # # # # # # # # # # # # # # #
€}	Σ} .	Σ	Σ}	∑} .	Σ} .	1)
<3 €	< </td <td>< <!-- </td--><td>< <!--</td--><td>₹3 🛂</td><td><</td><td>\$ \$2</td></td></td>	< </td <td>< <!--</td--><td>₹3 🛂</td><td><</td><td>\$ \$2</td></td>	< </td <td>₹3 🛂</td> <td><</td> <td>\$ \$2</td>	₹3 🛂	<	\$ \$2
Σ}	Σ}	Σ}	(Σ>	£	Enterodorpol by Rath Make 2





One-to-one tutoring – 'keep up, not catch up!'





What is phonics?

Sounds

Graphemes



English alphabetic code

- 44 sounds
- 26 letters
- Over 150+ graphemes (letter combinations)

One of the most complex alphabetic codes in the world.



Speed Sounds Set 1 and Set 2

Consonant sounds – stretchy



Consonant sounds – bouncy



Vowel sounds – bouncy

Vowel sounds – stretchy

a	е	i	0	u	ay	ee	igh	ow
---	---	---	---	---	----	----	-----	----

Vowel sounds – stretchy

|--|



Pure Sounds (ruthmiskin.com)

Sound pronunciation guide





Speed Sounds Set 3

Consonant sounds

f	l	m	n	r	S	٧	Z	sh	th	ng
ff	ll	mm	nn	rr	SS	ve	ZZ	ti		nk
ph	le	mb	kn	wr	se		s	ci		
					С		se			
					ce					

b bb	c k	d dd	9 99	h	j g	p pp	qu	t tt	w wh	Х	y	ch tch
	ck ch				ge dge							


Vowel sounds

a	е	i	0	u	ay	ee	igh î-e	ow
	ea				ay a-e	e-e	i-e	o-e
					ai	y	ie	oa
						ea	i	0
						е	y	

00	00	ar	or	air	ir	ou	oy	ire	ear	ure
û-e			oor	are	ur	ow	oi			
ue			ore		er					
ew			aw							
			au							



Sounds + blending = reading





Fred





Fred Talk routine

- 1. Say the word in sounds as Fred e.g. c-a-t.
- 2. Ask your child to repeat. Can they 'jump-in' with the whole word?
- 3. Say the word in sounds followed by the whole word e.g. c-a-t, cat
- 4. Ask your child to repeat





Fred games and Fred talk throughout the day

Shall we have some I-u-n-ch?

What would you like to p-l-ay?

Let's put on your c-oa-t.





Reading with Fred Talk

m a t

mat



How can we practice Fred Talk?

- 1. Speak like Fred throughout the day
- 2. Play Fred games
- 3. Use 'Fred Talk, read the word' to read words




Teach spelling using Fred Fingers



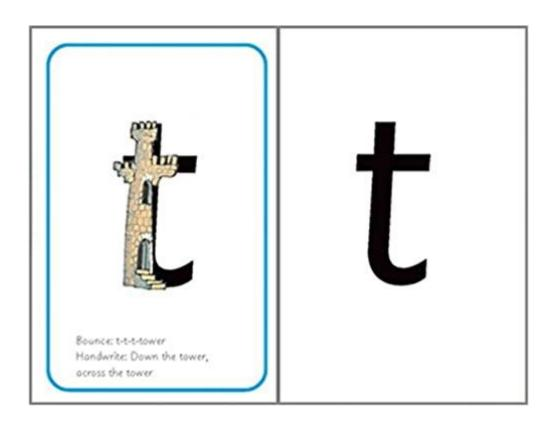


Name the pictures






Letter recognition



d






Teaching letter formation

Handwriting phrases for helping your child to form letters

This works best if your child practises for a short time every day.

- 1. Show the picture side and air-write as you say the phrase.
- 2. Ask your child to practise in the air with you.
- 3. Using a sharp pencil and sat at a table, encourage your child to have a go.
- 4. Praise your child for their efforts.
- m Maisie, mountain, mountain
- a round the apple, down the leaf
- S slither down the snake
- d round his bottom, up his tall neck and down to his feet
- t down the tower, across the tower
- i down the body, dot for the head
- n down Nobby, over his net
- p down the plait and over the pirate's face
- g round her face, down her hair and give her a curl

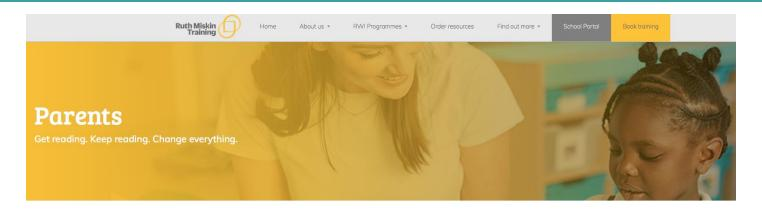


How can we practice the letter sounds and graphemes?

- 1. Use pure sounds, not letter names
- 2. Teach the picture names
- 3. Practise reading sounds speedily 'review, review, review'
- 4. Use the handwriting phrases for writing only



Free Video Tutorials (ruthmiskin.com)



Read Write Inc. Phonics – information for parents

Our films show how we teach children to read and write with Read Write Inc. Phonics.

If your child is in a Read Write Inc. school or if you have bought a parent pack, the films will help you and your child practise together at home.

If you have a question for us, please get in touch via our Facebook and Twitter pages.















What can I do?

- 1. Use pure sounds, not letter names
- 2. Use Fred Talk to read and spell words
- Practise letter recognition every day- review the cards
- 4. Read stories to your child every day



Online resources available

Ruth Miskin Parents' Page:

http://www.ruthmiskin.com/en/parents/

Ruth Miskin Facebook:

https://www.facebook.com/miskin.education

Free e-books for home reading:

http://www.oxfordowl.co.uk/Reading/



Any other questions





Reading feeds the imagination, it expands horizons and offers new and exciting ways of seeing and making sense of our lives and of the world around us.

Michael Morpurgo

